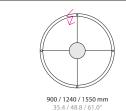
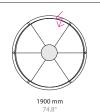
CIRCOLO MINI



Housing: Aluminium profile, with L-shaped opal diffuser

Design: SATTLER







Sizes	Size: Ø mm		Inches	LED W	att Lumen 1)	Weight ²⁾ k	g/lbs	Item No.	LED	Dimming	LED	Finish	Power supply cable	Mounting version
	Ø 900 mm Ø 1240 mm Ø 1550 mm Ø 1900 mm		35.4" 48.8" 61.0" 74.8"	51 71 88 108	4.189 3 5.192	3.5 / 5.5 / 1 6.0 / 1 7.0 / 1	2.1 3.2	742. 743. 744. 745.	x x. x x. x x. x x.	x x x. x x x. x x x. x x x.	x x x			
LED	(50)	Standard:	Warm-whit	e	3000 K			XXX.	30.	XX.	x x.	XX.	XXX.	Х
CRI > 90 Mac Adam 3 SELV L80 B10 100.000 h	h RGB	Optional:	Neutral-wh Extra warm	n-white	4000 K 2700 K			xxx. xxx.	40. 27.	X X. X X.	x x. x x.	X X. X X.	x x x. x x x.	X X
			Tunable wh RGB colour *only in combi	control*	2700 - 6500 ning DALI, CASAM			XXX.	80. 60.	X X. X X.	00.	x x. x x.	XXX. XXX.	X
Dimming		Standard:	Without Di	immer				XXX.	XX.	01.	00.	XX.	XXX.	Х
		Optional:	0 - 10 V DALI CASAMBI					XXX. XXX. XXX.	X X. X X. X X.	51. 61. 81.	00. 00. 00.	x x. x x. x x.	x x x. x x x. x x x.	X X X
Finish Standard:	12 white, pow- der coated, similar RAL 9003	Optional (Powder coated):	11 white, similar RAL 9010	10 black fine textured	anthracite fine textured	33 sand silver fine textured 38 copper	34 bronze satined							
		Optional (Premium):	22 aluminium polished	27 brush-finished aluminium			XX Custom finish	XXX.	XX.	XX.	XX.		XXX.	Х
Power supply cable Standard:	Without power cable 000 Current-carrying F, R, T, K	Optional:	Z 70 Silver	Z 71 white	Z 72 grey	Z 73 black								
			Z 74 orange	Z 75 red	Z 76 green			xxx.	XX.	XX.	XX.	XX.		Х













Protection class III: only suitable for very low voltage supply (<50V)



Luminaires are suitable for mounting on ordinary flammable materials, which have an inflammation point of at least 200° C./392° F.

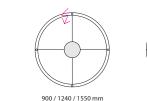
SATTLER

CIRCOLO MINI

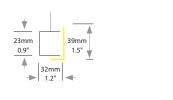


Housing: Aluminium profile, with L-shaped opal diffuser

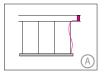
Design: SATTLER



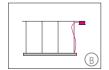




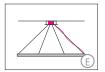
Mounting version



up to Ø 1550 mm 4-point suspension 1900 mm 6-point suspension with external power supply unit in suspended ceiling



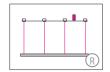
up to Ø 1550 mm 4-point suspension 1900 mm 6-point suspension with external power supply unit in separate canopy



suspension through canopy

4 current-carrying steel cables. Not in combination with RGB

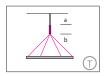
Standard



Suspension with currentcarrying steel cables and cavity wall box. Not in combination with RGB.



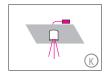
Suspension with pendant canopy PB 375 and steel cables (a) 5000 mm/ 196.8" + (b) 3000 mm / 118.1"



Suspension with pendant canopy PB 375 and current-carrying steel cables. (a) 5000 mm/196.8" + (b) 3000 mm / 118.1"



Direct ceiling mounting 50mm / 1.9" with external power supply unit in suspended ceiling



Suspension point as clamping unit with 4 cables and remote technical unit in suspended ceiling.



A, B, G, R, K = Distance of external power supply unit to light fixture max. $10 \, \text{m} / 394''$.

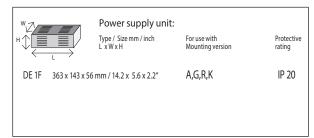
S, T, K, E, F = Minimum suspension height half the diameter of light fixture, maximum suspension height two times diameter of light fixture

Including steel cable suspension Version F,R 3000mm/118" version S,T 5000 + 3000mm / 197"+118" and/or power supply cable 5000mm/197" and/or power supply cable 5000mm/197" version S,T 5000 + 3000mm / 197" and/or power supply cable 5000mm/197" version S,T 5000 + 3000mm / 197" and/or power supply cable 5000mm / 197" and/or pow



	 	 	 – .	

Complete order number









Canopy:

Type / Size mm / inch
Ø cover plate / body / H

DB 230 Ø 230 / 210 / 60 mm / 9

DB 290 Ø 290 / 260 / 60 mm / 1

DD 275	~
DB 350	Ø 350 / 320 / 60 mm / 13.7 x 12.5 / 2.3
DB 290	Ø 290 / 260 / 60 mm / 11.4 x 10.2 / 2.3
DB 230	Ø 230 / 210 / 60 mm / 9.5 / 8.3 / 2.3"

Mounting version rating
B, E, F (up to Ø 900 mm) IP 20
B, E, F (up to Ø 1550 mm) IP 20
B, E, F (up to Ø 1900 mm) IP 20

Protective

For use with

PB 375 \emptyset 90 H 375 mm / 3.5 x 14.8" S, T IP 20

 $Colour: 12\ white, similar\ RAL\ 9003, contact\ factory\ for\ other\ finishes$ $USA/Canada: Canopy\ mounts\ to\ 4''\ octagonal\ junction\ box.$

Optional



CASAMBI wall-switch

207. 00. 00. 00. 12. (white) 207. 00. 00. 00. 10. (black)

Casambi wall-switch is a wireless user interface that can be configured via the Casambi app. The four target buttons can control a scene or an animation of the user's choice or simply one luminaire, one luminaire group or all lights together if so desired. Up to 4 groups may be separately programmed. It comes with a wall mounting plate. The switch may be also used on its own as it is attached to the wall plate using magnets.



Power cable cover plate for mounting version A, G

200. 00. 00. 00. 12. (white)

Consisting of a cavity ceiling box with 80mm round metal cover. Applicable to mounting version A, G.





Conforms to UL-STD 1598 Certified to CSA-STD C22.2 No.250.0-08



Protective rating of luminaire



2/2

Direct light distribution





Luminaires are suitable for mounting on ordinary flammable materials, which have an inflammation point of at least 200° C./392° F.

CIRCOLO MINI